

COST-EFFECTIVENESS ANALYSIS OF LAPAROSCOPIC VERSUS ROBOTIC (HUGO™ RAS) BILATERAL INGUINAL HERNIA REPAIR

Riccardo Caruso¹, Emilio Vicente¹, Yolanda Quijano¹, Javier Nuñez Alfonsel¹, Yolanda Roldan Merino², Luis Malave¹, Hipolito Duran¹, Isabel Fabra¹, Eduardo Diaz¹, Pablo Ruiz Quijano¹, Federica Scarno¹, Alessandro Broglio¹, Gianvito Varvaro¹, Eleonora Di Guardo¹, Adriana Gioia¹, Gabriel Garabote¹ and Valentina Ferri¹.

¹Sanchinarro University Hospital, General Surgery Department, Jose Camilo Cela University, Madrid, Spain

INTRODUCTION

Bilateral inguinal hernia repair is one of the most frequently performed surgical procedures worldwide. The adoption of robotic-assisted surgery has introduced potential advantages, yet its cost-effectiveness compared to laparoscopy remains controversial. To evaluate and compare clinical outcomes and cost-effectiveness between laparoscopic (L-TAPP) and robotic (HugoTM RAS R-TAPP) bilateral inguinal hernia repairs.

MATERIALS AND METHODS

This prospective non-randomized study included patients undergoing bilateral inguinal hernia repair between February 2023 and November 2024. Outcomes evaluated included operative time, length of hospital stay, postoperative complications, pain scores, recurrence rates, and quality-adjusted life years (QALYs). Costs were analysed from a hospital perspective

RESULTS

A total of 64 procedures (32 laparoscopic, 32 robotic) were included. Robotic procedures demonstrated a longer operative time but were associated with lower early postoperative pain scores and a reduced incidence of chronic groin pain. The mean total cost was higher for robotic surgery (€4,365.80 vs €1,690.54). Cost-utility analysis yielded an incremental cost-effectiveness ratio (ICER) of €29,488.16 per

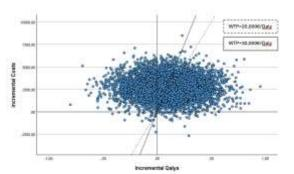
QALY gained for the robotic approach.

	Ser	Agr Comt0	8.45	A5A	Complicated berates Gogaine- scratal or recorrect berates)	Bospitzlizztini ofersi	Operative time (min	
L-TAPP (#=12)		94.7	24.9	1.8			00.3	
R- TAPF (17-32)	M31 (%5%) F1 (5.0%)	71	25.6	2.1	51789 <u>0</u>		144.6	
	1.30	0,001	0,298	0,20		4,90	0.011	

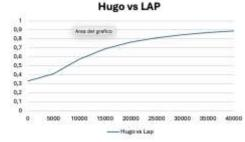
	VAS (I day post- op)	YAS days part- opt	Post-operative minar consolications	Recurrences	Chronic gain	Mollan duration of chronic pain others)	Carversian
Las- TAPP (s=32)	0.9	8.8	(14(\$1.3%) Chre-Dindo I-B	4	10414	424	
R- TAPP (w=32)	9.4	0.1	7 (31.9%) Clas-Diado I-8	9 .8	0	•	÷
,	0,814	0,127	0,294		9,078		

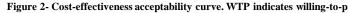
	_		(D-m 020)	Langement (a-C)				
	E		Coddward Internet 92%			Continues	Confidence informations	
	the state of the s		Later Lines			Lang	lines.	
tion at	_				_			
These Operation Cash	ł.	1203	110,644	LOCAL PARAMETER	imuri	100216	Litter	
No. of Concession, Name	÷		101204	615,296	194,01	100444	60,010	
Adva Kings Fre	k.		3,817,504	Logain .	-	1.00		
Marie Takat Cont.		0.000,000	AMONG	Armalin .	Limbe	. under	sitution of	
Sold and a second se								
Delt	E	. 63700	6AU1	1.58	4,728	 NIMI 	100	
increased house	-	105.00						
Incremental Case of A	۴		338,64	148.04	-	-	-	
(Dell)	ŧ.	107471	1,1889	4,805	<u>-</u>	-	-	
1138-11240		20886.00		- MITHON	h-1	-	-	





Figue 1- Plot of 5000 bootstrap replicates of the incremental cost per QALY





CONCLUSION

Robotic-assisted TAPP repair using the Hugo[™] RAS system is a feasible and safe alternative to laparoscopic surgery, offering improved postoperative outcomes at higher costs.